

Corporate Presentation 4Q18

Solid track record building experience and know-how



Company evolution

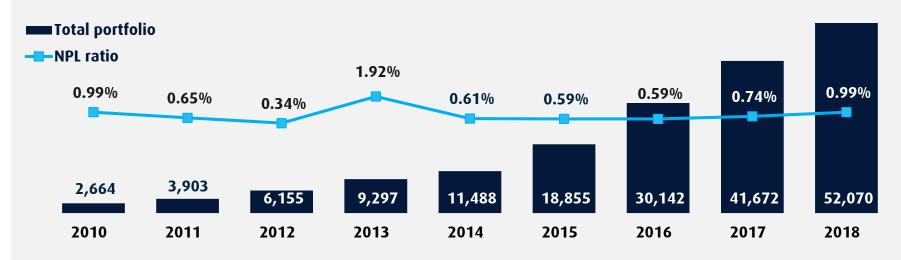
UNIFIN has a strong track-record in local and international markets



Portfolio evolution

UNIFIN's portfolio has grown consistently over the years while maintaining low NPLs

Adjusted NPL ratio as of December 31, 2018: 3.1%



UNIFIN at a glance

Source: The Alta Group, 2016.

ROAE: Return on Average Equity.

ROAA: Return on Average Assets.

NPLs: Non-performing loans, with more than 30 days past due.

(2)

(3)



3

UNIFIN overview and key metrics

Key financial & operating data **Overview** Net income #1 independent operating leasing company in Latin **NPL** ratio holders equity portfolio Share-Assets America⁽¹⁾ (25 years operating) ROAE ROAA Equity/ Total Loan portfolio and net income have grown at a '16-'18 CAGR of 31% and 26%, respectively 52,070 Strong profitability, with an average ROAE⁽²⁾ and 67,790 12,991 502 15.8% 3.0% 19.2% / 1.0% ROAA⁽³⁾ of 23% and 3%, over the last 3 years Strong asset quality with leasing NPLs⁽⁴⁾ historically below 1% Targets mainly the expanding SME segment **Factoring** UNIFIN Credit 5.3% 2.7% **SA de CV SOFOM ENR** Auto loans & others UNIFIN **16.2% 7.9% Financiera** Leasing SAB de CV SOFOM ENR **78.6**% **89.4**% UNIFIN **Autos** Asset procurement SA de CV Source: Company

As % of total portfolio

As % of total revenue

UNIFIN is uniquely positioned in an expanding market with untapped potential



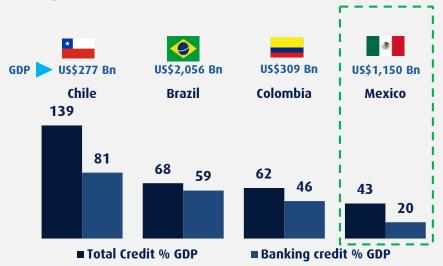
- Leadership Leading operating leasing company focused in a market with strong growth potential
 - Origination process Streamlined origination process with robust credit risk management practices
 - Profitability Sound financial performance delivering strong growth and profitability
 - Sound Portfolio Vastly diversified portfolio with low client base concentration
 - Financial flexibility Sound financial performance delivering strong growth and profitability
 - Expanding footprint Expanding commercial structure, lean national platform, and regional presence in consolidation
 - Broad experience Highly experienced management team with corporate governance an best-in-class practices

Leading operating leasing company focused on an attractive market with strong growth potential



SME market overview

Corporates are still underserved in Mexico...

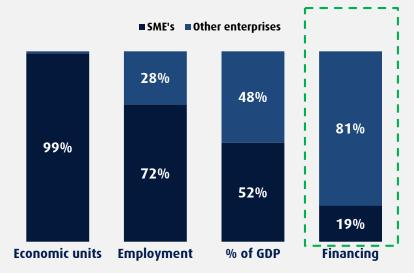


Source: Bank for International Settlements & World bank (2017)

Operating leasing adheres to the SME's needs



...mainly in SME segment



Source: INEGI as of 2014 and CNBV as of 2017.

- Increase market share within the SME segment
- Unique product offering vis-à-vis the traditional banking system
- Focus on continue growing our backlog of clients prospectuses
- Maximize profitability and minimize risk of our portfolio

Leasing provides SMEs with the benefits of owning capital assets, without having a relevant impact on their liquidity

Targeted, growing presence in Mexico's key commercial centers with virtual presence in the whole country



UNIFIN is in the process of consolidating its national presence

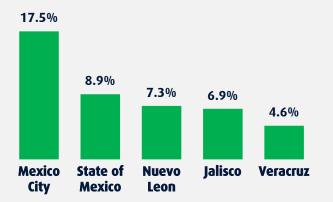
Focusing on the top economic regions of Mexico



Distribution of SMEs by state (%)



Distribution of GDP by state (%)



The 14 offices in which UNIFIN is present represent 63.1% of Mexico's GDP and 57.6% of the total SMEs... additionally, this presence includes the top 5 regions in number of SMEs

Source: Company public filings, INEGI 2017.

UNIFIN's strategy has allowed it to gain a relevant position within competitors



107,676

Competitors and market overview

Relevant leasing companies in Mexico

UNIFIN is the #1 leasing independent company in Latin America(1)

Local / Independent

















Bank related













International





Brand / Specialized













Financial

SME exposure to financial institutions⁽²⁾



¹ According to The Alta Group 2016

² Source: CNBV as of October 2018. SME's portfolio

^{*}UNIFIN's Portfolio as of December 2018

UNIFIN presents a compelling investment story and still has significant room for growth



Know -how

- 25 years operating, serving the needs of the SME segment
- Customized systems and technology
- Robust origination and collection processes
- Tailored credit analysis model (16 scorecards)

Scale & presence

- Total assets of Ps. 67,790 million as of December 2018
- 592 employees and offices in 14 cities located in Mexico's main economic hubs
- Required infrastructure in place to support expected growth
- Purchasing power with dealers and suppliers

Capital & funding

- Shareholders' equity of Ps. 12,991 million as of December 2018
- Access to multiple and competitive funding sources
- Securitizations, public debt (local and international), bank loans, development banks and strong cash flow generation

Streamlined origination process with robust credit risk management practices...

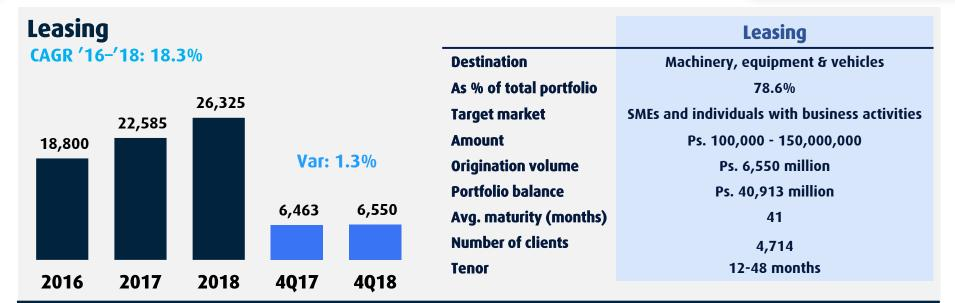


1 Client prospecting	Dedicated centralized area to define potential clients per region
2 Receive application	Financial figuresTax reportsSector outlook
3 Credit & legal bureau	Default historyNPL historyLitigation history
4. References	• Requires banking and commercial references
5 Asset valuation	 Loan-to-value and residual value assessment Secondary market value assessment
6 Credit committee	 Analyse and interpret (credit scoring) Electronic, physical and corporate committees (depending on lease size)
7 Renewals/sales of assets	 82% of clients renew their leases 100% of the assets are sold at the end of the contract

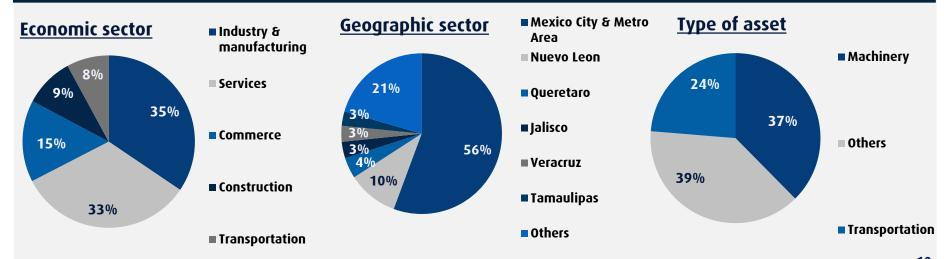
Acceptance rate of ~40%

... supported by a differentiated product portfolio tailored to our clients...





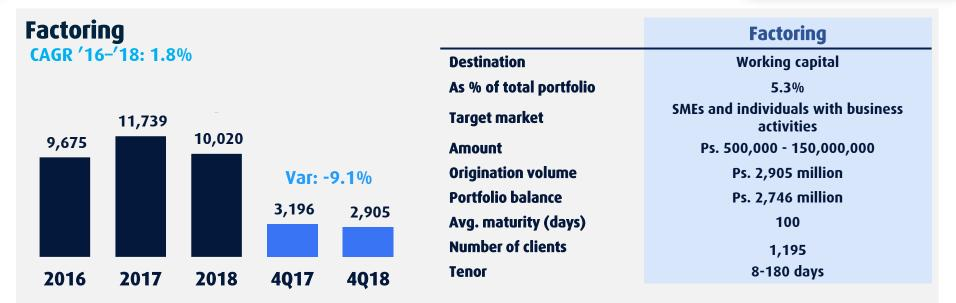
Leasing is the core business accounting for 78.6% and 89.4% of the total portfolio and revenues in 4Q18, respectively



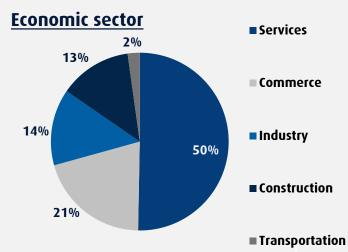
Source: Company public filings.

... supported by a differentiated product portfolio tailored to our clients...





Factoring business account for 5.3% and 2.7% of the total portfolio and revenues in 4Q18, respectively





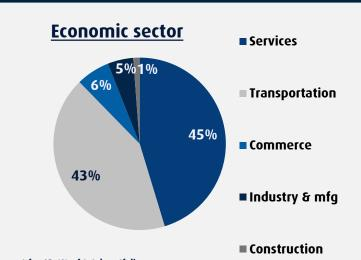
Source: Company public filings.

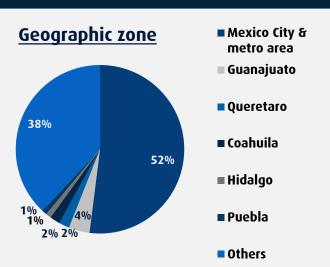
... supported by a differentiated product portfolio tailored to our clients...





Auto loans business account for 3.6% of the total portfolio in 4Q18





Note: Other loans account for 12.6% of total portfolio. Source: Company.

12

...with efficient and robust portfolio administration



UNIFIN's specialized collection processes have helped maintain NPLs consistently below 1%⁽¹⁾

Collection driven by distinct, specialized teams at each stage of the collection process



Collection is greatly facilitated given the fact that UNIFIN maintains ownership of the asset

Client's shareholder(s) and / or top management are personally liable in case of default or the asset not being returned

Som

Sound financial performance fueling strong growth...



Continuously delivering positive results

Financial margin as % of total revenue



Operating income



Nominal financial margin and NIM



Net income



...and unmatched profitability

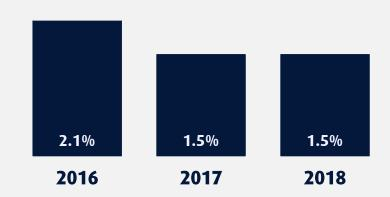


Profitability metrics

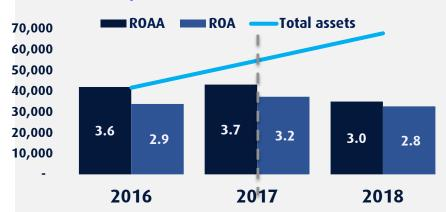
Dividend payout (1)

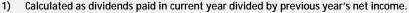


Dividend yield (2)

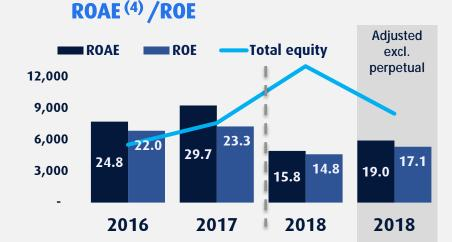


ROAA (3)/ROA





- 2) Calculated as dividend per share divided by price per share before dividend payment.
- Calculated using the net income of the last 12 months divided by the average total assets.
 Calculated using the net income of the last 12 months divided by the average equity.

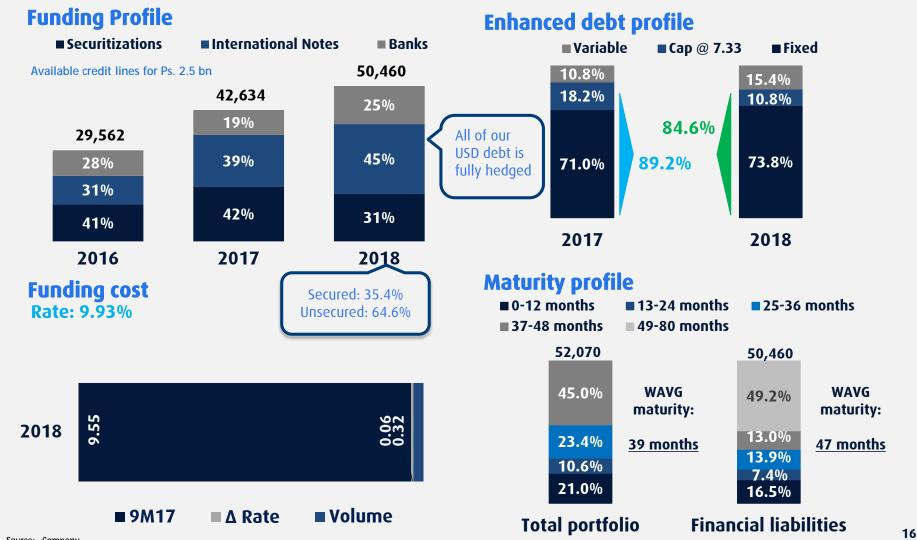




Solid and disciplined leverage levels...



Prudent risk management & strong funding profile



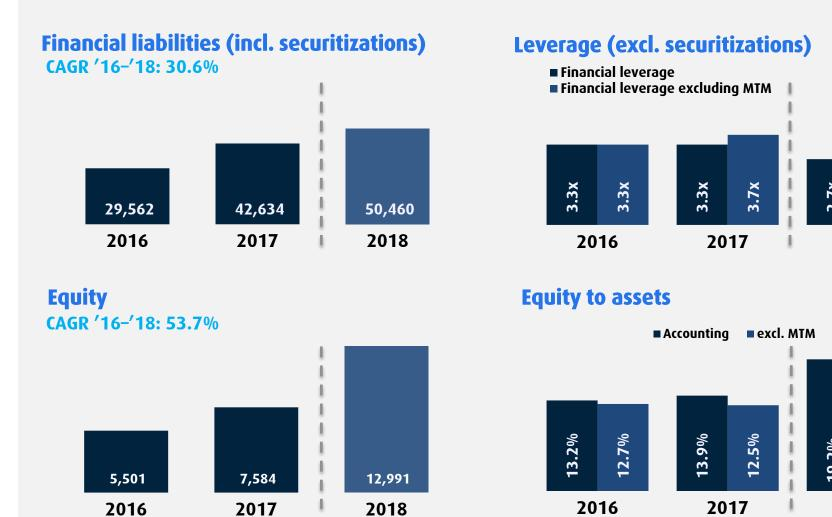
Source: Company.

... supported by a strong capital structure



2018

Strong balance sheet, supported by conservative leverage levels



18.4%

2018

UNIFIN has managed to maintain high operating efficiency levels in spite of the expanding commercial platform



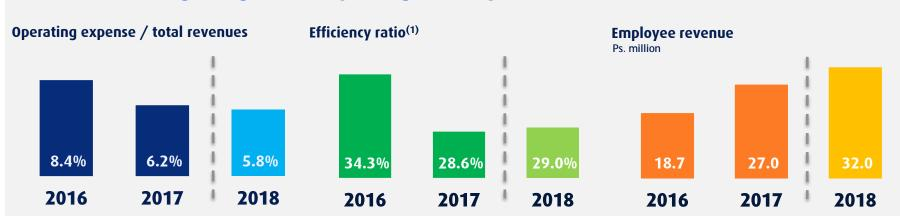
UNIFIN continues to increase its workforce...



...mainly comprised of an incentivized, variably compensated sales force...



...while maintaining strong levels of operating efficiency



Source: Company public filings.

⁽¹⁾ Calculated as operating expenses divided by the sum of net financial margin before provisions plus net fees.

Selected financial information



	4Q18	4Q18	% Var	2018	2017	% Var
Total revenue	5,120	4,224	21.2%	18,944	14,315	32.3%
Depreciation of assets under operating lease	(2,200)	(1,829)	20.3%	(8,005)	(6,357)	25.9%
Interest & other expenses	(1,882)	(1,491)	26.2%	(7,134)	(4,776)	49.4%
Financial margin	1,037	904	14.7%	3,805	3,182	19.6%
As % of total revenue	20.3%	21.4%		20.1%	22.2%	
Administration and promotional expenses	(315)	(323)	(2.6%)	(1,092)	(891)	22.6%
As % of total revenue	6.1%	7.7%		5.8%	6.2%	
Operating income	663	710	(6.6%)	2,446	2,300	6.3%
Income tax expense	(179)	(233)	(23.4%)	(558)	(561)	(0.5%)
Net income	502	491	2.2%	1,924	1,771	8.6%

Selected financial information



	2018	2017	Var. %
Assets			
Cash & cash equivalents	3,907	2,435	60.4%
Derivatives with hedging purposes	5,103	4,598	11.0%
Performing loan portfolio	7,230	5,443	32.8%
Past due loan portfolio	200	39	415.9%
Loan portfolio	7,430	5,482	35.5%
Other accounts receivables	5,858	4,386	415.9%
Other accounts receivables- Net	5,492	4,117	32.8%
Property, machinery & equipment - Net	40,680	32,729	24.3%
Total other assets	5,378	5,293	1.6%
Total assets	67,790	54,615	24.1%
Liabilities and Stockholders' equity			
Total Financial Liabilities	50,819	43,168	17.7%
Total other accounts payable	3,980	3,863	3.0%
Total liabilities	54,799	47,031	16.5%
Stockholders' equity	12,991	7,584	71.3%
Total liabilities & stockholders' equity	67,790	54,615	24.1%
Total memorandum accounts	38,782	31,805	21.9%

Disclaimer



About UNIFIN

UNIFIN is a non-regulated Mexican leasing company, operating as a non-banking financial services company, specializing in three main business lines: operating leasing, factoring and auto and other lending. Through UNIFIN's leasing business line, its core business line, the Company offers operating leases for all types of equipment and machinery, various types of transportation vehicles (including cars, trucks, helicopters, airplanes and other vessels) and other assets in a variety of industries. Through its factoring business line, UNIFIN provides liquidity and financing solutions to its customers by purchasing or discounting accounts receivables and by providing vendor financing. UNIFIN's auto loans and other lending business line is focused on financing the acquisition of new and used vehicles, while the other lending portion of such business line includes financing working capital needs and the acquisition of other capital assets.

This document may contain certain forward-looking statements. These statements are non-historical facts, and they are based on the current vision of the Management of Unifin Financiera, S.A.B. de C.V., SOFOM, ENR for future economic circumstances, the conditions of the industry, the performance of the Company and its financial results. The terms "anticipated", "believe", "estimate", "expect", "plan" and other similar terms related to the Company, are solely intended to identify estimates or predictions. The statements relating to the declaration or the payment of dividends, the implementation of the main operational and financial strategies and plans of investment of equity, the direction of future operations and the factors or trends that affect the financial condition, the liquidity or the operating results of the Company are examples of such statements. Such statements reflect the current expectations of the management and are subject to various risks and uncertainties. There is no guarantee that the expected events, trends or results will occur. The statements are based on several suppositions and factors, including economic general conditions and market conditions, industry conditions and various factors of operation. Any change in such suppositions or factors may cause the actual results to differ from expectations.















Investor relations

T: +52 (55) 4162-8270 unifin_ri@unifin.com.mx

Presidente Masaryk 111 • Polanco • México D.F. 11560 • www.unifin.com.mx







